RO PTO Series

STANDARD RO PTO R0111P • R0211P

The Standard RO PTO is a hydraulic or pneumaticallyactuated mechanical clutch. The RO PTO allows users to engage remotely and has been developed with a number of unique features that offer reliability, productivity and power, including: greaseable shaft bearings, a permanently sealed pilot bearing and field retrofit kit option. The RO PTO is suitable for a wide range of heavy-duty applications including crushers, grinders and mulchers.

FEATURES & BENEFITS:

- HYDRAULIC OR PNEUMATIC ACTUATION
- 90 TO 100 PSI (621 TO 689KPA) ENGAGEMENT PRESSURE
- SUITABLE FOR SIDE LOAD AND IN-LINE APPLICATIONS
- TAPERED ROLLER MAIN BEARINGS
- OPTIONAL SINTERED IRON & COMPOSITE PLATES
- STANDARD BALL BEARING THROW OUT COLLAR

SPECIFICATIONS - R0111P & R0211P

- FIELD CONVERSION KITS AVAILABLE
- CREATES SUITABLE APPLICATION TORQUE CAPACITY





	Model Number	SAE HSG.	Max. Input Torque Nm (Ib-ft) Class I		Clutch maximum HP Rating			Maximum Safe Speed		
			Organic	Sintered	Class II	Class III	Class IV	Solid Plates	Split Plates	Weight
								Nodular Drive Ring	Nodular Drive Ring	
Γ	R0111P1, R0111P2, R0111P3	1,2,3	617 (455)	746 (550)	124	82	62	3600	3200	58 (129)
	R0211P1, R0211P2, R0211P3	1,2,3	1235 (910)	1493 (1100)	247	165	124	3000	3000	79 (175)

DIMENSIONS - R0111P & R0211P

	R0111P	R0211P		
"A"	400.56 (15.77)	409.96 (16.14)		
"B" ø	57.15 (2.25)	63.50 (2.50)		
"C"	165.10 (6.50)	164.59 (6.48)		
"D"	136.65 (5.38)	136.65 (5.38)		

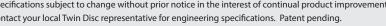
Dimensions in mm (in)

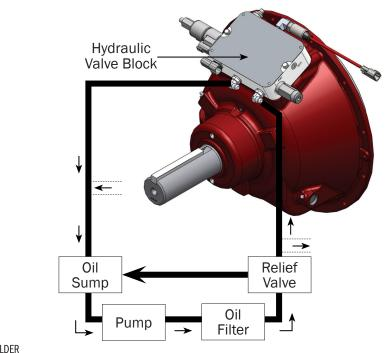


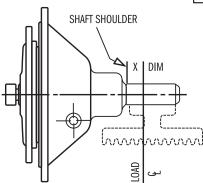
Specifications subject to change without prior notice in the interest of continual product improvement. Contact your local Twin Disc representative for engineering specifications. Patent pending.



в







R0111P & R0211P - ALLOWABLE SIDE LOAD, KG (LBS)

РТО		X DISTANCE, mm (in) – see sketch						
MODEL	RPM	25.4 (1.0)	50.8 (2.0)	76.2 (3.0)	101.6 (4.0)	127.0 (5.0)	152.4 (6.0)	
	1000	1383 (3050)	1156		748 (1650)	635 (1400)	N/A	
R0111P1	1200	1315 (2900)	(2550)	907 (2000)				
R0111P2	1800	1161 (2560)	1075 (2370)	873 (1925)				
R0111P3	2400	1061 (2340)	984 (2170)					
	2800	1014 (2235)	938 (2070)					
	1000	2059 (4540)		1229 (2710)	1159 (2555)	875 (1930)	766 (1690)	
R0211P1	1200	1982 (4370)	1540 (3395)					
R0211P1 R0211P2	1800	1769 (3900)	()					
R0211P3	2400	1610 (3550)	1510 (3330)					
	2800	1538 (3390)	1436 (3165)					

Twin Disc, Incorporated reminds users of these products that their safe operation depends on use in compliance with engineering information provided in our catalog. Users are also reminded that safe operation depends on proper installation, operation and routine maintenance and inspection under prevailing conditions. It is the responsibility of users (and not Twin Disc, Incorporated) to provide and install guards or safety devices which may be required by recognized safety standards or by the Occupational Safety and Health Act of 1970 and its subsequent provisions.

For nearly a century, we've been putting horsepower to work by designing, engineering and manufacturing rugged-duty industrial products. Our products and our reputation are bolted to the most renowned engine manufacturers and equipment OEMs in the world. Our mission is to make your machines and vehicles more productive, more durable, more operator-friendly, more cost-effective. From design and installation consultation through after-sale support, Twin Disc and its distributors are committed to your business. No one knows more about managing horsepower in more ways than Twin Disc.

TRANSMISSIONS • CLUTCHES • PTOS PUMP DRIVES • TORQUE CONVERTERS GEARBOXES • HYDRAULIC PTO PRODUCTS



Twin Disc, Incorporated Racine, Wisconsin 53403 USA Phone +1-262-638-4000 Fax +1-262-638-4482 www.twindisc.com

> TD-Bulletin-R0111/211P © 2015, Twin Disc, Incorporated Printed in the USA - 10/2016

United States of America • Australia • Belgium • Canada • China • India • Italy • Singapore • Switzerland